# **NORTH CAROLINA**

**REPORT OF** 

# BOATING ACCIDENTS AND FATALITIES 2009



COMPILED AND PUBLISHED BY THE

# NORTH CAROLINA WILDLIFE RESOURCES COMMISSION

**Division of Enforcement** 

#### **State of North Carolina**

#### **Beverly Perdue/ Governor**

\_\_\_\_\_\_

# **Department of Environment** and Natural Resources

Dee A. Freeman./ Secretary

#### **North Carolina Wildlife Resources Commission**

**Gordon Myers, Executive Director** 

2009 North Carolina Annual Boating Accident Report North Carolina Wildlife Resources Commission 1719 Mail Service Center Raleigh, N.C. 27699-1719 "An Equal Opportunity Employer"

2,200 copies of this public document were printed at a cost of \$XXXX.XX or \$X.XX per copy.



## 

Gordon S. Myers, Executive Director May 1, 2010

#### NORTH CAROLINA BOATING ACCIDENT STATISTICS - 2009

#### INTRODUCTION

This annual report contains statistics extracted from boating accident reports submitted to the North Carolina Wildlife Resources Commission, and boating-related information for the calendar year of 2009.

Boating accidents that occur on public waters of this state must be reported to the North Carolina Wildlife Resources Commission if the accident results in one or more of the following:

- (a) Loss of life
- A person loses consciousness or receives medical treatment, or is (b) disabled for more than twenty-four hours
- Actual physical damage to property (including vessels) is in excess (c) of \$2,000.00
- A person disappears from the vessel under circumstances that (d) indicate death or injury


The following types of boating accidents are not included in this report:

- Accidents involving only slight injury or property damage of less (1) than \$2,000.00
- Accidents which did not directly involve a vessel, its equipment, or (2) its appendages
- Cases in which the boat was used solely as a platform for other (3) activities, from which a person departed safely
- Homicides or suicides (4)
- Deaths that were attributed to "natural causes" (5)
- (6)Accidents occurring on private ponds
- Accidents involving commercial activity (7)

The purpose of the accident report is to provide statistical information on the causes, frequency, and location of serious boating accidents. These statistics are analyzed to aid in determining the direction of measures to deter boating accidents.

Gordon Myers (

Executive Director



#### ANNUAL BOATING STATISTICS

<u>YEAR</u>	BOATING ACCIDENTS	FATAL ACCIDENTS	BOATS <u>REGISTERED</u>	BOATING EDUCATION STUDENTS
2009	154	21	368,004	17,328*
2008	157	18	325,491	4,363*
2007	169	20	371,255	5,008*
2006	217	22	370,291	3,706*
2005	215	14	362,907	3,711*
2004	138	23	336,056	3,889*
2003	182	21	351,753	3,667*
2002	173	11	357,330	6,417
2001	196	16	355,421	3,733
2000	173	19	350,436	5,925
1999	189	21	355,089	2,287
1998	251	31	342,003	2,729
1997	233	22	341,249	3,853
1996	223	21	321,150	19,899
1995	272	27	318,515	33,942
1994	206	21	311,854	36,467
1993	179	30	294,058	44,645
1992	163	21	283,450	40,236
1991	166	26	278,598	49,508
1990	198	37	274,666	56,458
1989	188	26	267,446	52,488
1988	140	24	256,264	77,300
1987	102	28	241,858	77,985
1986	130	27	229,758	77,844

<sup>\*</sup>The total number of students receiving boater education certification in North Carolina in 2009 includes students certified by the U.S. Coast Guard Auxiliary, the U.S. Power Squadrons and NASBLA approved on-line courses.

## ANNUAL BOATING STATISTICS

<u>YEAR</u>	BOATING ACCIDENTS	FATAL ACCIDENTS	BOATS <u>REGISTERED</u>	BOATING EDUCATION <u>STUDENTS</u>
1985	107	39	218,019	84,890
1984	102	28	202,912	81,942
1983	108	31	192,432	79,818
1982	97	32	191,037	82,007
1981	101	34	193,600	80,287
1980	135	45	193,058	84,968
1979	143	56	191,783	84,000
1978	159	50	191,061	80,000
1977	218	60	177,254	60,000
1976	197	35	164,010	50,000
1975	192	58	123,391	50,000
1974	141	41	113,656	
1973	142	54	104,548	

# 2009 N. C. BOATING ACCIDENT FACTS

- ► 154 Total Accidents
- ► 133 Non-Fatal Accidents
- ➤ 21 Fatal Accidents Resulting in 22 Fatalities
- ≥203 Total of Vessels Involved in Accidents
- ➤ 104 Persons Injured in Accidents Required Medical Treatment

Note: These Numbers Include Accidents Involving Personal Watercraft

BOATS TOTAL TOTAL TOTAL				TOTAL
COUNTY	REGISTERED	FATAL	NON-FATAL	ACCIDENTS
<u> </u>	KZGIGIZKZD	171712	I TOTAL TALL	7.00ID EITH
Alamance	4,486	0	0	0
Alexander	2,289	0	0	0
Alleghany	236	0	0	0
Anson	914	0	0	0
Ashe	499	0	0	0
Avery	456	0	0	0
Beaufort	6,411	0	3	3
Bertie	1,400	0	0	0
Bladen	2,076	0	5	5
Brunswick	9,467	0	17	17
Buncombe	6,018	0	0	0
Burke	3,842	2	1	3
Cabarrus	4,420	0	0	0
Caldwell	3,111	0	0	0
Camden	1055	0	0	0
Carteret	12,463	3	8	11
Caswell	902	0	1	1
Catawba	8,129	0	4	4
Chatham	2,493	0	4	4
Cherokee	1,942	0	1	1
Chowan	1,546	0	1	1
Clay	1011	0	2	2
Cleveland	3,079	0	1	1
Columbus	4,689	0	0	0

		JOUNTY TOTAL		[
001111777	BOATS	TOTAL	TOTAL	TOTAL
COUNTY	REGISTERED	FATAL	NON-FATAL	ACCIDENTS
Craven	7,169	0	2	2
O l l	0.704			
Cumberland	6,721	0	1	1
Currituck	3,404	2	3	5
Curridek	3,404	2	3	3
Dare	5,764	1	10	11
Duic	0,704	'	10	
Davidson	8,487	0	3	3
Davie	1,604	0	0	0
Duplin	2,402	0	0	0
Durham	3,897	0	0	0
	0.000			
Edgecombe	2,086	0	0	0
Forsyth	7,569	0	2	2
roisytti	7,569	0		
Franklin	2,523	0	0	0
Tankiii	2,020			
Gaston	6,280	0	0	0
- Custon	3,233			
Gates	809	0	0	0
Graham	1212	0	0	0
Granville	2,242	0	0	0
Greene	1023	0	0	0
Guilford	10,256	0	0	0
Guillora	10,256	0	0	0
Halifax	3,661	0	2	2
Tidilax	3,001			
Harnett	4,020	1	0	1
	.,625			
Haywood	2,985	0	0	0
Henderson	2,769	0	1	1
Hertford	1,076	0	1	1
Hoke	1026	0	0	0
I beste	77.			
Hyde	774	0	1	1
Iradall	12,724	0	E	-
Iredell	12,724	U	5	5
Jackson	1,745	0	0	0
υαυκουπ	1,740	l U	U	U

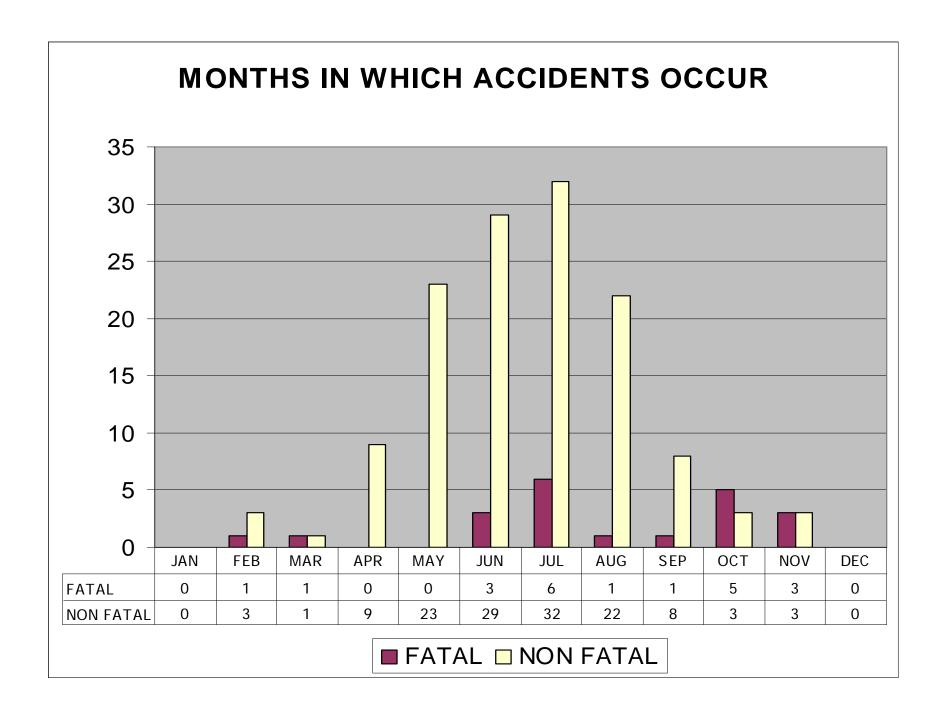
	BOATS	TOTAL	TOTAL	TOTAL
COUNTY	REGISTERED	<u>FATAL</u>	NON-FATAL	<u>ACCIDENTS</u>
Johnston	6,523	0	0	0
Jones	694	0	0	0
00.1100				
Lee	1,999	0	0	0
Lancin	0.404			
Lenoir	3,161	0	0	0
Lincoln	5,745	0	1	1
McDowell	2,124	0	0	0
Macon	1,377	0	0	0
Madison	718	0	0	0
Martin	1,555	0	0	0
Martin	1,555	0	0	0
Mecklenburg	16,741	0	5	5
Mitchell	351	0	0	0
Montgomery	2,839	0	4	4
gey				
Moore	3,406	0	1	1
Nash	4,105	0	0	0
INASII	4,103	0	0	0
New Hanover	13,633	1	16	17
N. d	0.404			
Northampton	2,424	1	1	2
Onslow	8,056	2	3	5
Orange	2,741	0	0	0
Other	2,266	0	0	0
Carior	2,200			
Pamlico	2,869	1	3	4
Pasquotank	2,033	2	1	3
rasquotank	2,033	2		3
Pender	5,029	1	4	5
Perquimans	1,682	1	0	1
Person	2,266	0	4	4
Pitt	5,896	0	1	1
Polk	705	0	0	0
I OIK	700	U	U	0
Randolph	5,394	0	0	0

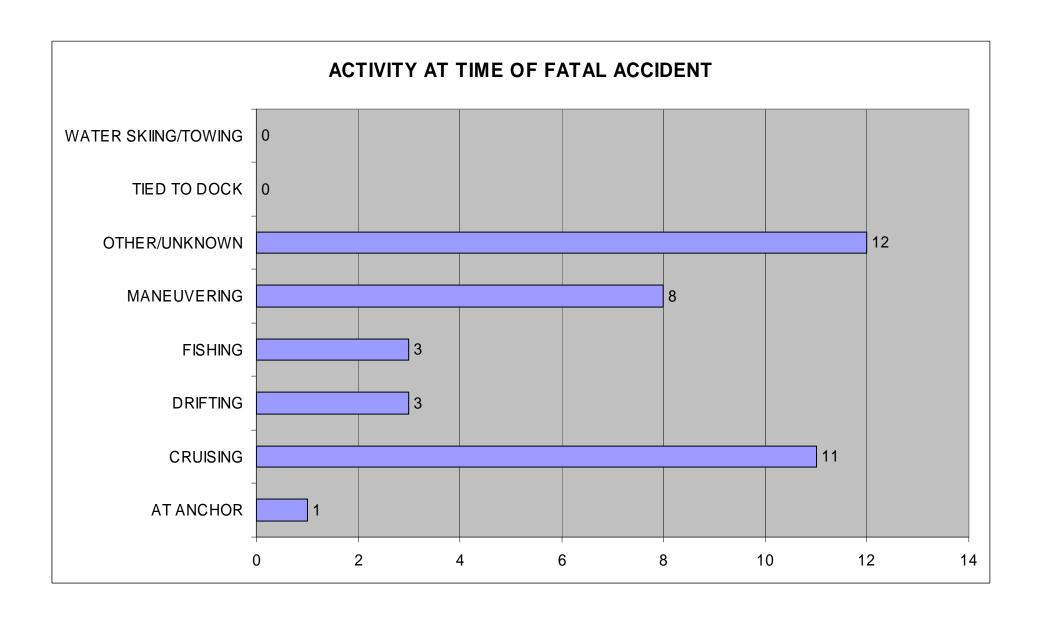
TS STERED	TOTAL		
	FATAL	TOTAL NON-FATAL	TOTAL ACCIDENTS
2,178	0	0	0
4,588	0	0	0
3,050	0	0	0
5,809	0	2	2
2,343	0	0	0
2,505	0	0	0
1,048	0	0	0
4,065	1	3	4
1,334	0	0	0
1,686	0	0	0
1021	0	0	0
1,290	0	0	0
520	0	0	0
4,966	0	0	0
2,425	0	0	0
20,182	0	3	3
2672	1	2	3
1,036	0	0	0
	0	0	0
			0
	0		0
2,077	1	0	1
2,952	0	0	0
4.044	0	0	0
1,211			
657	0	0	0
	4,966  2,425  20,182  2672  1,036  804  4,091  2,077  2,952	4,966 0  2,425 0  20,182 0  2672 1  1,036 0  804 0  4,091 0  2,077 1  2,952 0	4,966       0       0         2,425       0       0         20,182       0       3         2672       1       2         1,036       0       0         804       0       0         4,091       0       0         2,077       1       0

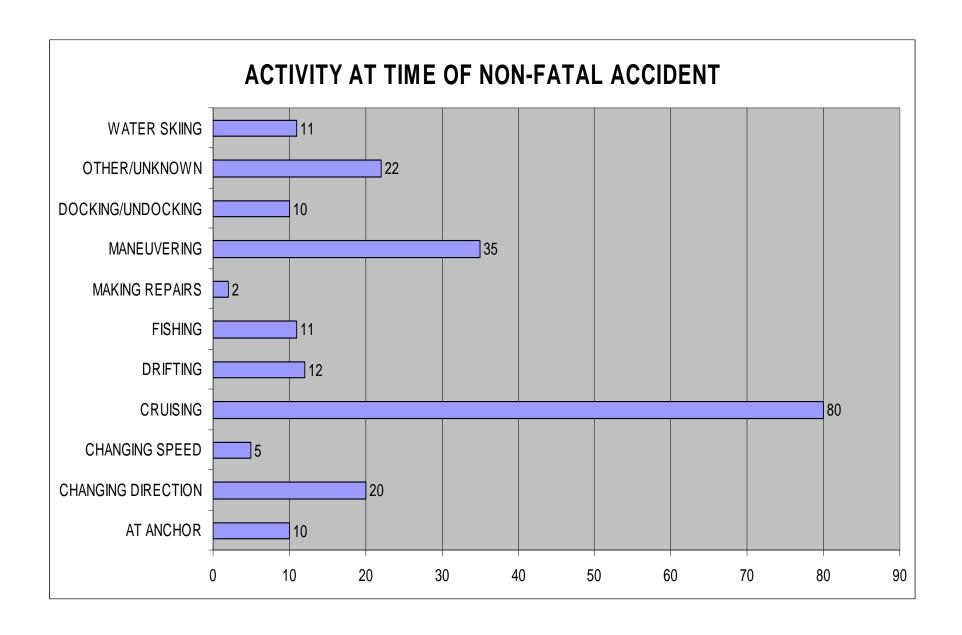
TOTAL	ACCIDENTS PE	R BODY OF WATER	₹
COUNTY	TOTAL FATAL	TOTAL NON-FATAL	TOTAL ACCIDENTS
ABBOTTS CREEK	0	1	1
ALBEMARLE SOUND	1	1	2
ATLANTIC OCEAN	4	7	11
BACK SOUND	0	1	1
BADIN LAKE	0	3	3
BALD HEAD ISLAND	0	1	1
BANKS CHANNEL	0	4	4
BELEWS LAKE	0	2	2
BOGUE INLET/SOUND	1	2	3
BRADLEY CREEK	0	1	1
CAPE FEAR RIVER	0	2	2
CAROLINA BEACH INLET	1	1	2
CAROLINA LAKE	1	0	1
CHAPPELL CREEK	1	0	1
CHOWAN RIVER	0	1	1
CONTENTNEA CREEK	0	1	1
CORE CREEK	0	1	1
CURRITUCK SOUND	1	2	3
FALLS LAKE	0	1	1
FAR CREEK	0	1	1
GALLANTS CHANNEL	0	2	2
HIGH ROCK LAKE	0	4	4
HIWASSEE LAKE	0	1	1
HOODS CREEK	0	1	1

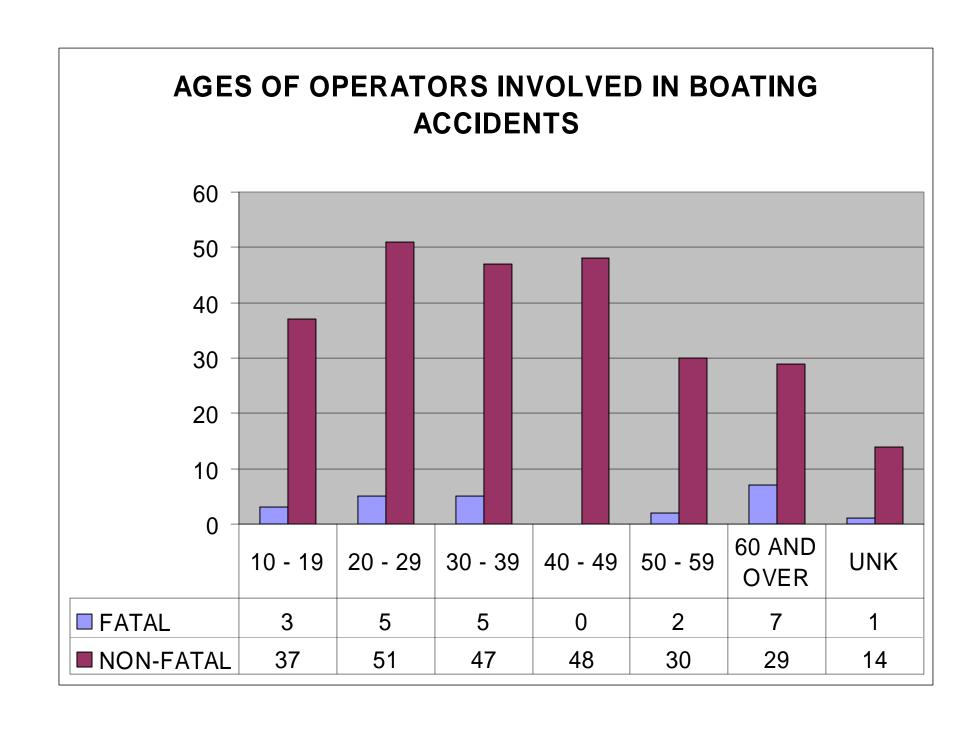
TOTAL ACCIDENTS PER BODY OF WATER					
COUNTY	TOTAL <u>FATAL</u>	TOTAL NON-FATAL	TOTAL ACCIDENTS		
HYCO LAKE	0	5	5		
ICW	2	18	20		
JOHNS RIVER	1	0	1		
JORDAN LAKE	0	4	4		
KERR SCOTT LAKE	1	0	1		
LAKE AUMAN	0	1	1		
LAKE CHATUGE	0	2	2		
LAKE GASTON	2	3	5		
LAKE HICKORY	0	1	1		
LAKE JAMES	0	1	1		
LAKE NORMAN	0	12	12		
LAKE RHODISS	1	0	1		
LAKE SUMMIT	0	1	1		
LAKE TILLERY	1	2	3		
LOWER BROAD CREEK	0	1	1		
MASONBORO INLET	0	2	2		
MOSS LAKE	0	1	1		
MOTTS CHANNEL	0	1	1		
MTN ISLAND LAKE	0	2	2		
MUDDY CREEK	0	1	1		
NEUSE RIVER	1	4	5		
NEW RIVER	0	1	1		
OREGON INLET	1	2	3		
PAMLICO RIVER	0	1	1		
PAMLICO SOUND	0	1	1		
PASQUOTANK RIVER	1	1	2		

TOTAL ACCIDENTS PER BODY OF WATER				
COUNTY	TOTAL FATAL	TOTAL NON-FATAL	TOTAL ACCIDEN	ITS
RICH INLET	0	1		1
ROANOKE RIVER	0	1		1
ROANOKE RAPIDS LAKE	0	1		1
ROANOKE SOUND	0	5		5
ROGERS CREEK	0	1		1
SHALLOTTE INLET	0	1		1
SHEARON HARRIS LAKE	0	2		2
SOUTH HARBOR MARINA	0	1		1
TOPSAIL BEACH INLET/SOUND	0	3		3
TUBBS INLET	0	1		1
TUCKERTOWN LAKE	0	2		2
TULLIS BAY	0	1		1
WHITE LAKE	0	4		4
TOTALS:	21	133		154

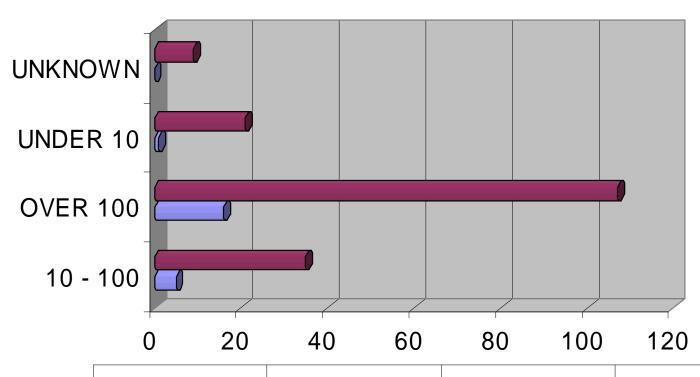












	10 - 100	OVER 100	UNDER 10	UNKNOWN
■ NON-FATAL	35	107	21	9
FATAL	5	16	1	0

#### RANKING OF LEADING TYPES OF FATAL ACCIDENTS

<u>RANK</u>	<u>TYPE</u>	# CASES AFFECTED
1	Fell or jumped overboard	12
2	Other	4
3	Collision with vessel	2
4	Capsizing	1
4	Collision with fixed object	1
4	Flooding	1

#### RANKING OF LEADING CAUSES OF FATAL ACCIDENTS

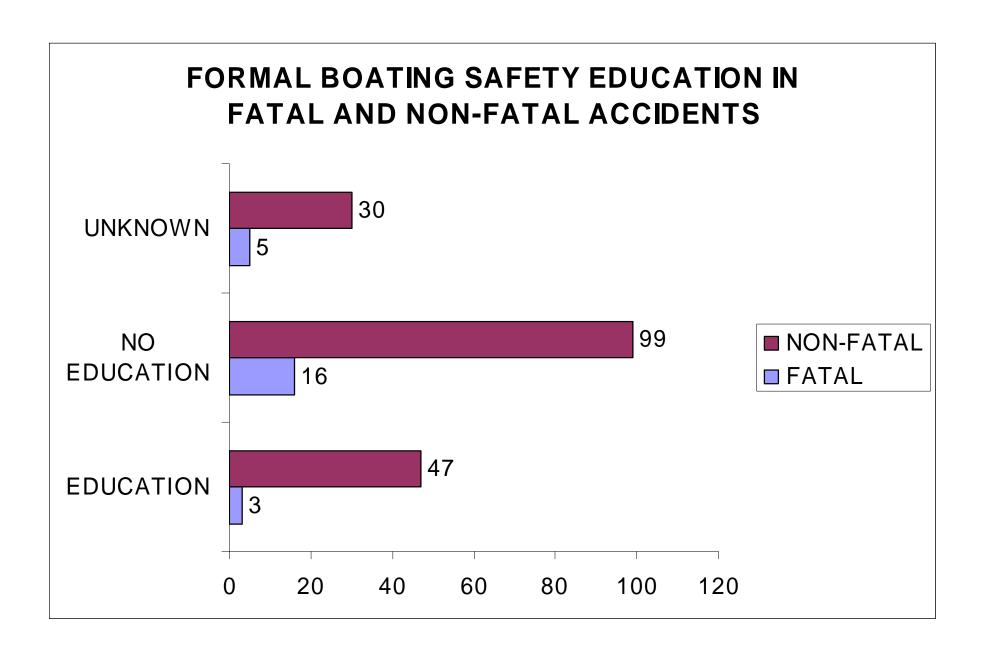
RANK	CAUSE	# CASES AFFECTED
1	Other	13
2	Hazardous waters	6
3	Operator inattention	5
3	Alcohol use	5
3	Sharp turn	5
3	Careless/reckless	5
4	Operator inexperience	3
5	Weather	2
6	Restricted vision	1
6	Overloading	1
6	Excessive speed	1
6	Fault of machinery/equipment	1

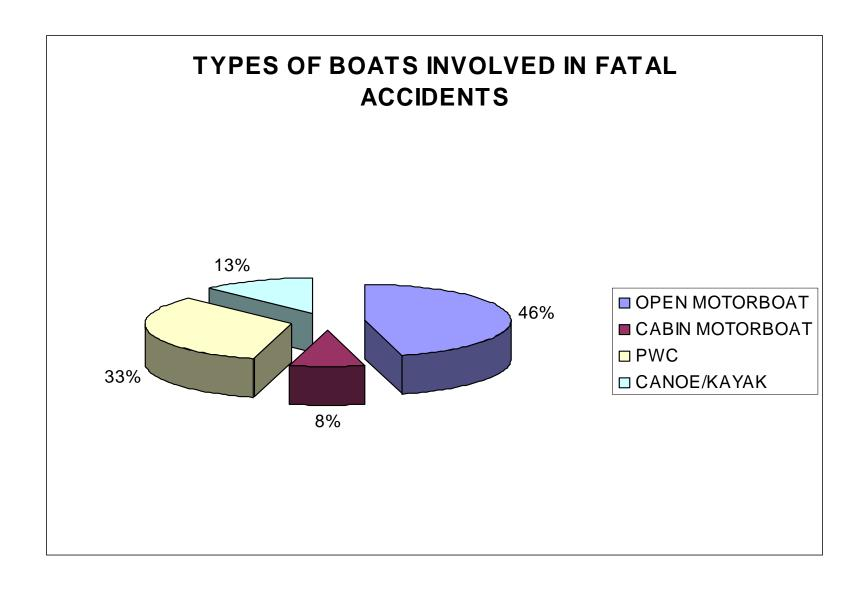
#### RANKING OF LEADING TYPES OF NON-FATAL ACCIDENTS

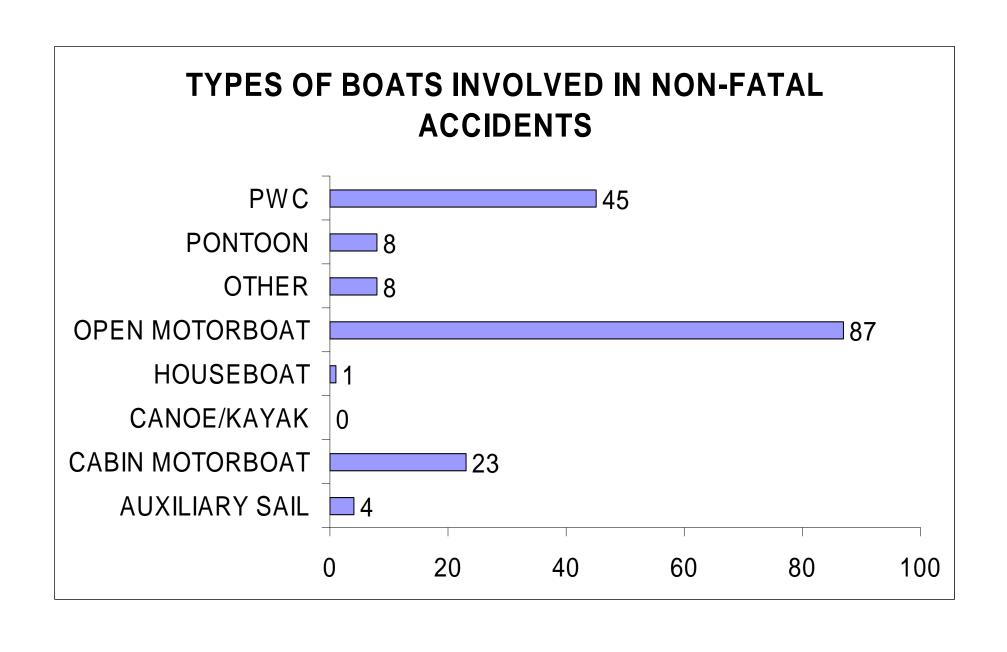
<u>RANK</u>	<b>TYPE</b>	# CASES AFFECTED
1	Collision with vessel	37
2	Collision with fixed object	17
3	Skier mishap	14
4	Falls overboard	13
5	Capsizing	10
6	Other	9
7	Hit by motor/propeller	6
7	Grounding	6
7	Fire/explosion (fuel)	6
8	Sinking	5
9	Struck submerged object	4
10	Struck by boat	3
11	Falls in boat	2
12	Fire/explosion (other than fuel)	1

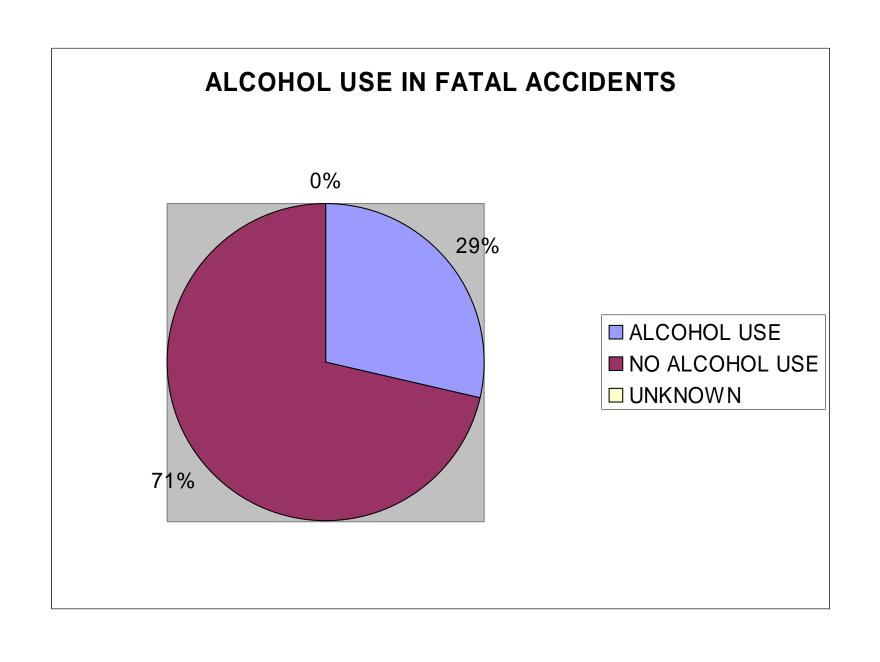
## RANKING OF LEADING CAUSES OF NON-FATAL ACCIDENTS

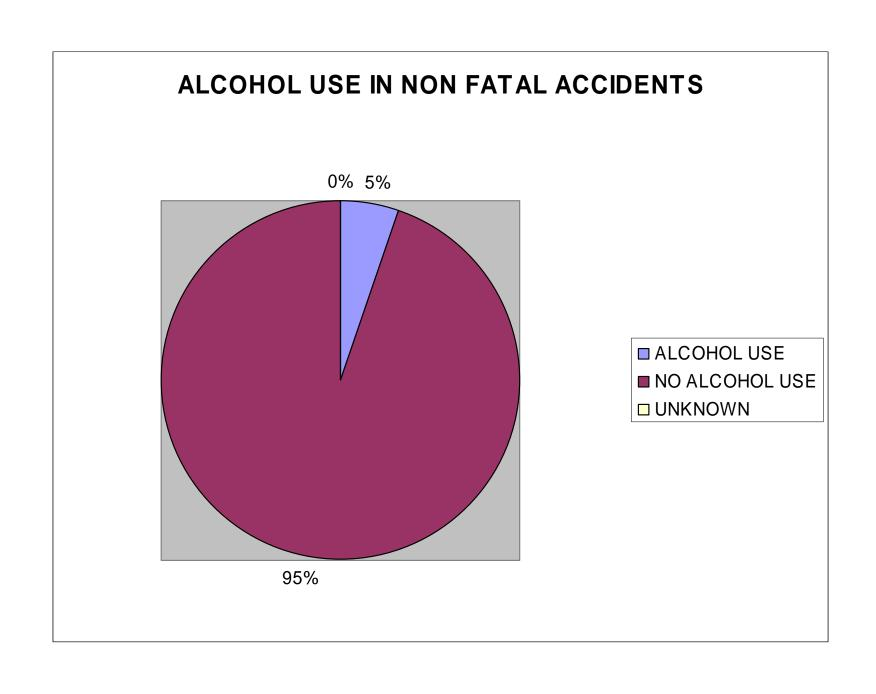
RANK	CAUSE	# CASES AFFECTED
1	Operator inattention	55
2	Operator inexperience	36
3	Careless/reckless	32
4	Hazardous/congested waters	22
4	Other/unknown	22
5	Excessive speed	18
6	No proper lookout	15
7	Fault of machinery	13
8	Wake	12
9	Sharp turn	10
10	Fault of equipment	9
10	Restricted vision	9
11	Alcohol use	8
12	Weather	7
13	Improper loading	6
14	Ignition of fuel/vapor	5

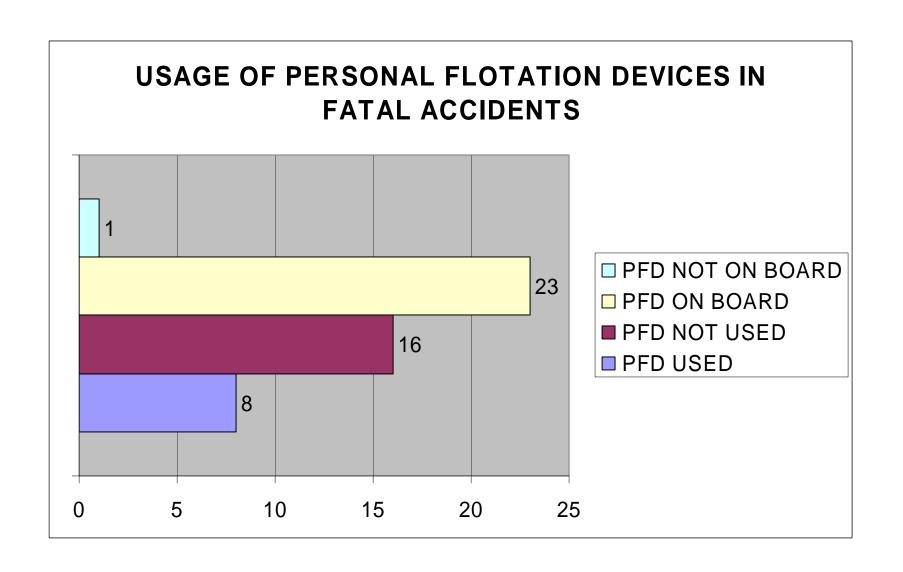


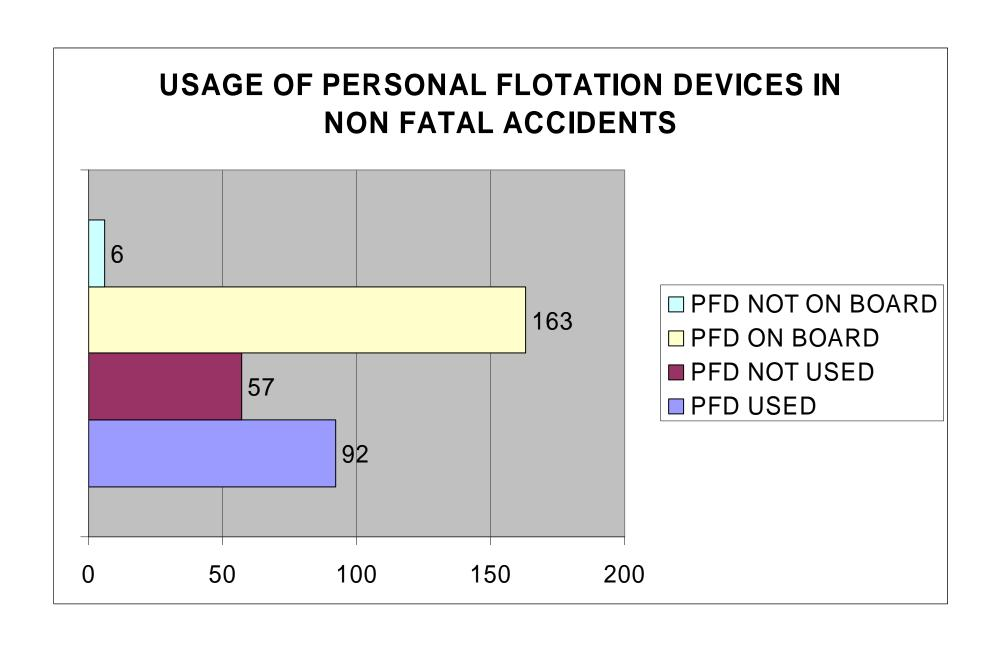












### COMPARATIVE INFORMATION FOR RECREATIONAL BOATING ACCIDENTS IN NORTH CAROLINA

Since 1982, the highest number of fatal recreational boating accidents that has occurred on North Carolina waterways was 39 fatal accidents in 1985. In 2008, the number of fatal recreational boating accidents in North Carolina was 18.

In 1982 there were 191,037 vessels registered in North Carolina. In 2008 there were 325,491 vessels registered in North Carolina.

In 2007 the US Coast Guard ranked North Carolina 11<sup>th</sup> nationally in total number of recreational boating fatalities.

Collision with Vessel has remained the number one type of non-fatal recreational boating accident in North Carolina since 1990.

Operator Inattention was the number one cause of non-fatal recreational accidents from 1990 to 2006. In 2004, Careless & Reckless Operation was the number one cause. In 2007, 2008 and 2010 Operator Inattention was the number one cause.

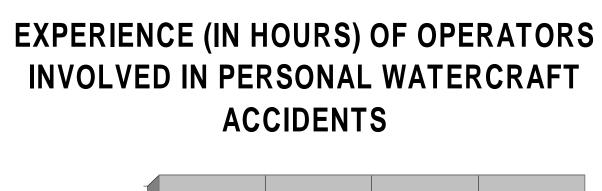
From 1990 to 2001, the number two Cause of non-fatal accidents was Operator Inattention. In 2004, the number two cause was Operator Inattention and Operator Inexperience. In 2007 and 2008, the number two cause was Careless & Reckless Operation. In 2010, the number two cause was Operator Inexperience.

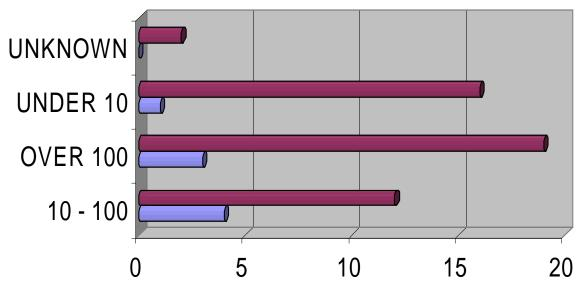
## **PWC COUNTY TOTALS**

	PWC COUNTY TOTAL	
	PWC'S	PWC
COUNTY	<u>REGISTERED</u>	<u>ACCIDENTS</u>
	(07	
Alamance	627	0
Alexander	397	0
Alleghany	20	0
Anson	113	0
Ashe	41	0
Avery	72	0
Beaufort	608	1
Bertie	133	0
Bladen	143	1
Brunswick	679	7
Buncombe	818	0
Burke	391	0
Cabarrus	778	0
Caldwell	400	0
Camden	113	0
Carteret	725	2
Caswell	125	1
Catawba	1,782	3
Chatham	232	1
Cherokee	230	0
Chowan	129	0
Clay	244	0
Cleveland	417	0
Columbus	288	0
Craven	467	0
Cumberland	685	0
Currituck	420	1
Dare	568	6
Davidson	1,523	1
Davie	199	0
Duplin	144	0
Durham	506	0
Edgecombe	158	0
Forsyth	1,311	1
Franklin	333	0
Gaston	847	0
Gates	29	0
Graham	141	0
Granville	294	0
Oi ai iviile	27 <del>4</del>	U

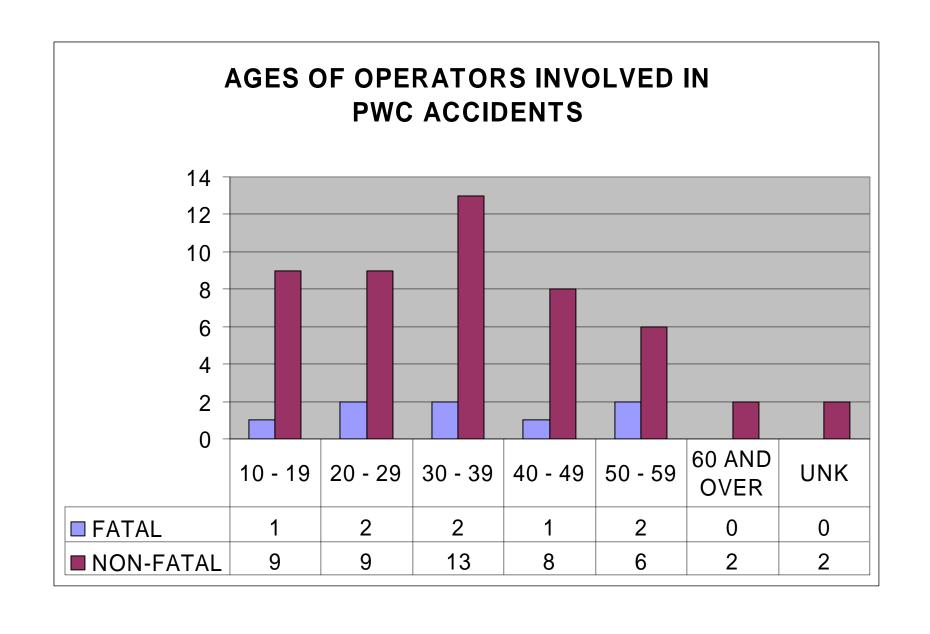
	PWC COUNTY TOTAL	PWC
COUNTY	REGISTERED	ACCIDENTS
Greene	70	(
Guilford	1,707	(
Halifax	685	(
Harnett	390	(
Haywood	509	(
Henderson	398	(
Hertford	72	(
Hoke	86	(
Hyde	22	(
Iredell	3,214	
Jackson	223	(
Johnston	630	(
Jones	41	(
Lee	225	(
Lenoir	245	(
Lincoln	1,279	(
McDowell	224	(
Macon	227	(
Madison	112	(
Martin	69	(
Mecklenburg	3,561	
Mitchell	25	(
Montgomery	625	
Moore	325	2
Nash	552	(
New Hanover	868	
Northampton	602	
Onslow	733	2
Orange	326	(
Other	277	
Pamlico	167	
Pasquotank	200	(
Pender	243	
Perquimans	203	(
Person	354	
Pitt	612	
Polk	45	
	843	
Randolph Richmond	220	

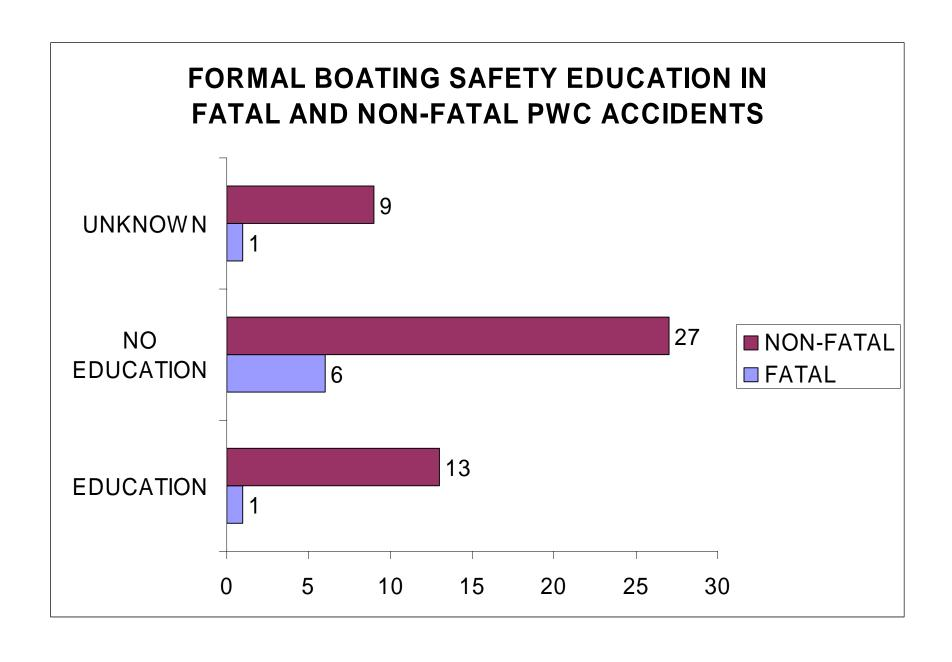
	PWC COUNTY TOTAL	LS	
	PWC'S	PWC	
COUNTY	REGISTERED	<b>ACCIDENTS</b>	
Robeson	359	0	
Rockingham	338	0	
Rowan	853	2	
Rutherford	222	0	
Sampson	170	0	
Scotland	85	0	
Stanly	588	0	
Stokes	134	0	
Surry	225	0	
Swain	66	0	
Transylvania	117	0	
Tyrrell	37	0	
Union	759	0	
Vance	318	0	
Wake	3,132	1	
Warren	621	0	
Washington	96	0	
Watauga	112	0	
Wayne	374	0	
Wilkes	252	0	
Wilson	310	0	
Yadkin	101	0	
Yancey	47	0	
TOTALS:	47,655	40	

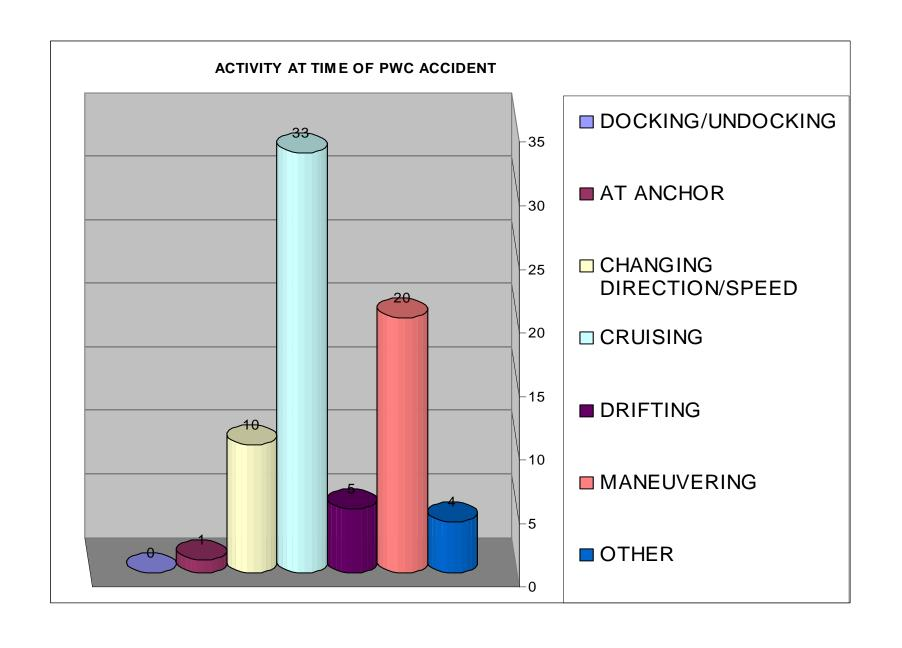




	10 - 100	OVER 100	UNDER 10	UNKNOWN
■ NON-FATAL	12	19	16	2
■ FATAL	4	3	1	0







#### **GLOSSARY**

The following definitions were considered, drafted and approved by the Coast Guard and by the National Association of State Boating Law Administrators. These definitions of terms used in recording boating accident statistics are presented here to provide a better understanding of the data in this report.

**Aluminum Hull** – Includes those hulls of aluminum or aluminum alloys.

**Anchored** – Held in place in the water by an anchor; includes "moored" to a buoy or anchored vessel and "dragging anchor."

**At Dock** – Secured to a fixed or floating structure; but excludes while being fueled.

**Being Towed** – In the tow of another vessel.

**Burns (or scalds)** – Injuries caused by contact with, or exposure to, hot surfaces or substances such as cooking ranges, lights, motors, wiring, liquids, etc. (Does not include burns or scalds received as a result of a fire, explosion or other vessel casualty.)

**Cabin Motorboat** – Motorboats on which a cabin is constructed which can be completely closed by means of doors or hatches. Large cabin motorboats, even though referred to as yachts, are considered cabin motorboats for classification purposed.

**Capsizing** – When a vessel overturns, the bottom must become uppermost, except in the case of a sailing boat. If a sailboat overturns, (capsizes), it will normally lie on its side. (A spilling out of persons, except in the case of a sailboat, without completely overturning the boat is a "falling overboard," not a capsizing.)

**Collision with Another Vessel** – Any striking together of two or more vessels, regardless of operation at time of the accident, is a collision. (Also includes colliding with the tow of another vessel, regardless of the nature of the tow, i.e., surfboard, ski ropes, skier, etc.)

**Collision with Fixed Object** – The striking of any fixed object, above or below the surface of the water except the bottom. (The striking of rocks, reefs, shoals, etc. on the bottom is a "grounding.")

**Conditions or Causes not Otherwise Classified** – The majority of these accidents will be "freak" or "odd ball" accidents, which cannot be classified under any of the other causes. (May be caused by such things as lightning, clothing getting caught in controls, etc.)

**Cruising** – Proceeding normally, unrestricted; an absence of drastic rudder or engine changes.

**Crushing (pinching)** – Where the victim is injured in this manner by a vessel or its appurtenance. (Such injury might occur while docking, handling lines, doors, hatches, weights, etc.)

**Disappearance of Boat** – Where a vessel is lost other than by theft, but the circumstances are not known.

**Disappearance of Person** – Where, from the circumstances, there is a presumption of death, but the body is not found and/or the circumstances are not known.

**Documented Vessel** – A vessel five net tons or over, owned by a citizen of the United States and used exclusively for pleasure with a valid marine document issued by the Coast Guard. Documented vessels cannot be numbered.

**Drifting** – Underway, but proceeding over the bottom without used of engines, oars or sails; being carried along only by the tide (current) and/or wind.

**Excessive Drinking** – Immoderate indulgence in intoxicating beverages to such an extent that the use of one's faculties is materially impaired.

**Excessive Speed** – Speed above that which a reasonable and prudent person would have operated under the circumstances then existing. It is not necessarily a speed in excess of a posted limit.

**Falls Overboard** – Falls from the vessel, which result in injury or death.

**Falls Within Boat** – Any slip, trip, or fall on board or within the vessel resulting in injury or death.

**Fault of Equipment** – Improper or unsafe installation; inadequacy, but not lack of such equipment.

**Fault of Hull** – Defect of hull material, design, or construction.

**Fault of Machinery** – Defect in machinery or material, design or construction; faulty installation by manufacturer, malfunctioning, corrosion, deterioration, absence of safety devices, fault steering gear, etc.

**Fault of Operator** – Includes the following specific faults: speeding, overloading; improper loading, not properly seating occupants of boat; no proper lookout; carelessness; failure to heed weather warning; operating in a congested area; not observing the Rules of the Road; unsafe fueling practices; lack of experience; ignorance of aids of navigation; lack of caution in an unfamiliar area of operation; improper installation or maintenance of a hull, unseaworthy craft; operating a motorboat near persons in the water, starting engine with clutch engaged or throttle advanced; irresponsible boat handling such as quick, sharp turns.

**Fault of Other Persons** – Same as faults listed for operator, but attributed to persons such as guests, skiers, bridge tenders, etc.

**Fiberglass (Plastic) Hull** – Includes those hulls of fiberglass reinforced plastic. The laminate consists of two basic components, the reinforcing material – glass filaments, and the plastic or resin in which it is embedded.

**Fire or Explosion of Fuel** – Accidental combustion of liquids including they're vapors, or other substances, such as wood or coal, which are on board as vessel fuel.

**Flooding** – Filling with water, regardless of method of ingress, but retaining sufficient buoyancy to remain upon the surface.

**Fueling** – Any stage of the fueling operation; primarily concerned with introduction of explosion or combustible vapors or liquids on board.

**Grounding** – When a vessel runs aground, strikes or pounds upon rock, reefs, or shoals, stranding it.

**Hazardous Waters** – Unusual water hazards such as rips, breakers, bar shoals, rapids and obstructions.

**Hull Construction** – That material which constitutes the majority of the shell of the vessel.

**Improper Loading** – Where faulty loading (includes weight shifting) of the vessel caused instability, limited maneuverability, dangerously reduced freeboard, etc., and thereby caused the accident.

**Inboard** – Where the primary propulsion at the time of the casualty was an engine located within and permanently attached to the hull.

**Inboard Outboard** – Also referred to as inboard/out drive. Regarded as inboard because the power unit is located inside the boat.

**Maneuvering** – Changing of course, speed, or similar boat handling action during which a high degree of alertness is required or the boat is hazarded because of the operation.

**Motorboat** – Any vessel equipped with propulsion machinery, not more than sixty-five feet in length.

**Motor Vessel** – Any vessel equipped with propulsion machinery (other than steam), more than sixty-five feet long.

**Non-tidal Waters** – All rivers above the point affected by tides, and all inland lakes, streams, ponds, creeks, etc.

**No Proper Lookout (i.e., no proper watch) –** The failure of the operator to perceive the danger because no one was serving as lookout, or the person so serving failed in that regard. Also includes inattention on the part of the operator.

**Numbered Vessel** – Any undocumented vessel numbered by (1) a State with an approved numbering system or (2) the Coast Guard, under the Federal Boat Safety Act of 1971.

**Oceans –** Those waters affected by tidal action outside the inland tidal waters.

**Open Motorboat** – Craft of open construction specifically built for operating with a motor; boats canopied or fitted with temporary partial shelters.

Other Casualties to vessel – All vessel casualties not otherwise classified.

**Other Crafts** – All type crafts not listed, i.e., racing hydroplanes, kayaks, airboats, houseboats, pontoon boats, rafts, etc.

**Other Fault of Operator –** All irresponsible and/or unsafe boat handling acts not specifically classed.

Other Fire and/or Explosion – Accidental burning or explosion of any material on board, except vessel fuels or their vapors. (Includes electrical fires.)

**Other Hull Material** – Any material not included in the specific classifications, i.e., hides, canvas, etc.

**Other Personnel Casualties –** Includes all other personal casualties involving deaths or injuries where a vessel casualty is not involved.

**Other Propulsion** – Includes all mechanical propulsions other than by water propeller, such as airboats, jet propulsion (using gas vapor thrust), water jet, etc. Also includes the various methods of propelling a craft manually (oars, manual paddle-wheels, etc.) and by sail.

**Other, While Underway –** Includes all other activities while underway, such as rowing, in a navigation lock, etc. Also includes "unknown" while underway.

**Overloading** – Where excessive loading of the vessel caused instability, limited maneuverability, dangerously reduced freeboard, etc., and thereby caused the accident.

**Outboard** – The classification includes "portable" engines. Some are so large as to preclude portability in its true sense but they are considered "outboard" because they are not "permanently" affixed to the structure of the craft. Also, includes all "outboard" motors regardless of the method or location used to mount the engine, i.e., motor wells, "kicker pits," motor pockets, etc.

**Personal Casualties -** Those accidents in which there was no actual damage to the vessel.

**Personal Watercraft** – A Personal Watercraft (PWC) is a small vessel which uses an outboard or propeller-driven motor, or an inboard motor powering a water jet pump, as its primary source of motive power and which is designed to be operated by a person sitting, standing, or kneeling on, or being towed behind the vessel, rather than in the conventional manner of sitting or standing inside the vessel.

**Rowboat or Canoe** – Crafts of open constructions designed primarily to be propelled manually. Includes "dugouts" but not "kayaks."

**Rules of the Road –** Statutory and regulatory rules governing navigation of vessels.

**Sailboat or Auxiliary –** Crafts intended to be propelled primarily by sail, regardless of size or type.

**Sinking** – Where the vessel loses enough buoyancy to settle below the surface of the water.

**Steel Hull** – Those hulls of sheet steel or steel alloy. Does not include those with steel ribs and wood, canvas or plastic hull coverings.

**Striking Floating Object** – Collision with any waterborne object above or below the surface that is free to move with the tide, current or wind, except another vessel, i.e., logs, debris, etc.

**Struck by Boat or Propeller –** Striking of a victim who is outside of the boat, but not necessarily a swimmer.

**Swamping** – Filling with water, regardless of method of ingress, but retaining sufficient buoyancy to remain upon the surface.

**Towing Skier –** Self-explanatory. Includes surfboards, sleds, discs, and other devices, as well as skis, on which a person can be towed behind a boat.

**Vessel Casualties (as opposed to personnel casualties) –** All of those accidents which result in actual damage to the boat, regardless of extent of damage and regardless of whether persons were injured, killed, or other property was damaged.

**Wood Hull** – Includes those hull of plywood, wood planked, or any other wood fiber in its natural consistency. Also includes those of wooden constructions that have been "sheathed" with fiberglass or sheet metal.

# TAKE A NATIONAL ASSOCIATION OF STATE BOATING LAW ADMINISTRATORS (NASBLA) APPROVED BOATING SAFETY COURSE.

#### FOR AVAILABLE COURSES VISIT THE FOLLOWING WEB SITES:

North Carolina Wildlife Resources Commission at <a href="www.ncwildlife.org">www.ncwildlife.org</a>, From the Home page, click on "Boating Education Courses" Or Call 919-707-0030 (this is a proctored course that must be taken in person)

**US Power Squadron** at <u>www.usps.org</u>. Or call 1-888-FOR USPS 1-888-367-8777

**US Coast Guard Auxiliary** at <u>www.uscgaux.org</u>. Or call 1-800-336-BOAT (1-800-336-2628).

# For other "online" NASBLA approved Boating Education Courses, visit the following website links:

www.boatus.com. 1-800-336-2628

www.boat-ed.com/nc. 1-800-830-2268

www.boaterexam.com.

www.amboat.com.

www.boatingbasicsonline.com

www.boatus.org/onlinecourse/default.htm?WT.mc\_id=400082

www.americasboatingcourse.com

www.lmservice.org (Lighthouse Marine Service)

http://pwcsfetyschool.com

**REPLACEMENT CARDS:** for any Boater Education Class taken "online", you will need to go back to the website link where the course was taken to obtain a replacement card.



NC WILDLIFE RESOURCES COMMISSION ENFORCEMENT DIVISION, BOATER EDUCATION PROGRAM 1719 MSC RALEIGH, NC 27699-1719